

LISTA COMPACT

Workspace and storage furnishings



LISTA

YOUR PARTNER FOR MORE THAN 70 YEARS

For over 70 years, LISTA has been providing efficient and organised workspace and storage solutions, the most popular of which are now showcased in the new LISTA Compact. For the first time, we have selected a range of the most popular solutions in each product group. In addition, each product can still be configured as per your requirements and ordered individually. With all the benefits LISTA offers now even more clearly presented.

LISTA: Benefits at a glance



The system concept
all products can be freely combined

Bespoke solutions for customers with specific needs

Maximum flexibility
with a choice of colours, configuration options and more

A wide range of services such as training, assembly, marking, etc.

Expert planningwith our LISTA Draw visualisation software

10-year guarantee unique in the industry

Worldwide distribution and service network for unlimited customer service

First-class references from more than 100,000 prestigious companies worldwide

COLOURFUL SOLUTIONS

Twelve standard colours, six colour combinations, all other colours available. Whether a workbench or drawer cabinet in red, green or violet: LISTA can supply any product, in any colour and colour combination on request. This means that you can design your own individual system with absolute flexibility. All options are possible, from different colours for individual work areas to storage and workspace furnishing in corporate colours.

In addition to classic standard colours like pale blue, pale grey, pure white or black, you can choose from 12 other predefined colours or simply specify the colours you want. And you can order housings and drawers in different colours. Because when we say flexible, we mean it.

All standard colours

see fold-out page at end



10 www.lista.com © 2015



SECURITY INCLUDED

From standard locking systems with replaceable cylinders to fully electronic access control systems: LISTA gives you the choice. Four intelligent levels of security reliably ensure that only authorised personnel have access to the inventory. This means that tools and supplies are protected and yet always accessible, making it easier to plan inventories and more economical to maintain them.

LISTA offers the utmost flexibility; for example, you can easily upgrade a standard locking system to a numeric code system at any time. With LISTA electronic access systems you can not only control access to the whole cabinet, individual drawers or the drawer compartments specially developed for this system, but use all the various system types together in a single cabinet – whatever suits your needs.



© 2015 www.lista.com



THE CHOICE IS YOURS

LISTA stands for bespoke system solutions to meet your needs. Size, equipment, locking system, colour or drawer partitions: every detail of every element can be optimised and adapted to meet your individual requirements to ensure the solution is fit for purpose. We will be pleased to advise you on the best configuration via our helpline or to assist you personally from analysis and project planning to fitting and beyond.

Because LISTA offers expert advice and service, you can get everything you need for a truly efficient workplace from a single supplier and we can meet any challenge, true to our motto: making workspace work.



12 www.lista.com © 2015




ORGANISATION MADE TO MEASURE

From drawer cabinets to individual workstations, the entire LISTA system is based on a standard measurement. A LISTA unit is 17 mm and this ensures that all elements fit together seamlessly. This enables you to freely combine any LISTA product, to replace or add on elements or to reconfigure your system any way you like.

The LISTA unit gives you maximum creative freedom, regardless of whether you want to store industrial tools or maintain an orderly and secure stock of medicines in a hospital. The standard grid also ensures that partition materials give you the highest possible degree of order and organisation and brings the additional benefits of workflow and efficiency.

LISTA partition materials

see p. 166



© 2015 www.lista.com 13

Drawer cabinets

ROBUST ALL-ROUNDERS

LISTA drawer cabinets provide a robust and well protected storage option for equipment and many other items. High-quality specifications and a variety of individual configuration options make these robust all-rounders ideal for a wide variety of requirements and environments. Their special design guarantees optimum space utilisation. In addition, housing and drawers can be variably partitioned, intelligently labelled, protected with access control and finished in almost any colour. Nowhere else will you find this degree of flexibility.



Free choice of colours

12 standard colours, 6 colour combinations, all other colours available; see p. 10

Intelligent locking systems

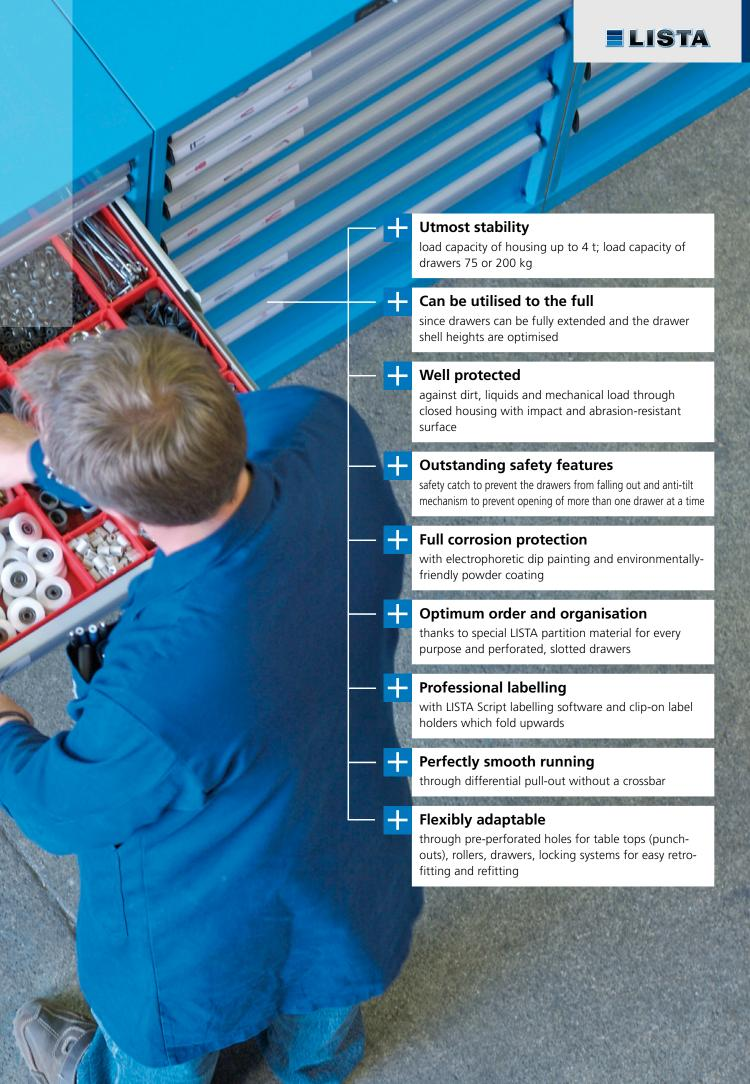
replaceable cylinders for adapting existing locking systems, electronic numeric and remote locking systems for absolute security made to measure; see p. 11

Individual configuration options

in terms of size, equipment, locking system, colour and drawer partitions; see p. 12

Fully combinable


with the entire LISTA range thanks to standard measurement unit; see p. 13



Drawer cabinets



Maximum use of drawer space



Optimum shell height

- drawer sides and rear panels the same height as the fronts
- maximum use of vertical space
- optimum protection against items falling out and loss of stored items



Full extension

- maximum use of horizontal space
- everything in view
- optimum access

Perfectly smooth running



Pull-out without crossbar

- perfectly smooth running and ease of movement through differential pull-out without a crossbar
- enables the drawer to be fully extended



Quiet locking tab

- special plastic cover in the locking tab
- smooth and quiet locking process

Professional labelling



Label holder which folds upwards

- on drawers, troughs, metal dividers, separators and housing
- for easy, clean and protected labelling



LISTA Script

The LISTA Script labelling software offers:

- numerous labelling options
- pictograms ■ barcode generator

As a LISTA customer, you can download our LISTA Script labelling software free of charge online at: www.lista.com/script

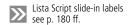
■ Partition material for every purpose



The LISTA standard

Our drawer partition materials are standardised and therefore compatible with the entire LISTA range.

Drawer partition material see p. 166 ff.



16 www.lista.com © 2015



Benefits of LISTA storage systems

Storage in drawers

Storing small parts in drawers rather than on shelves ensures that stored items are protected from dust and contamination while saving space and optimising organisation. The entire contents of the drawer are visible in no time, whereas with a shelf, items may have to be moved or reached over to gain access.

- The depth of a compartment can be adapted to suit the stored items at any time, and any number of parts can be placed one behind the other
- By simply pulling out the drawer, you can clearly see the contents and have everything within reach in a truly space-saving way

Example of space requirement

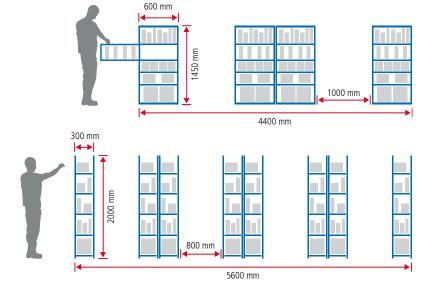
Usable depth $4 \times 600 = 2400 \text{ mm}$ Depth of aisle $2 \times 1000 = 2000 \text{ mm}$ Total 4400 mm

Storage on shelves

- If the parts are smaller than the depth of the shelves, there is a lot of unused space behind the goods
- If the items are stored behind one another, then space is needed for both visibility and access

Example of space requirement

Usable depth $8 \times 300 = 2400 \text{ mm}$ Depth of aisle $4 \times 800 = 3200 \text{ mm}$ Total 5600 mm



Optimum order and organisation



Plastic boxes and troughs for small and cylindrical items



Tool holders for NC storage



Metal separators for different sized parts



PE foam inserts for special and measuring tools



Perforated, slotted drawers hold items firmly in place

- a series of slots around the drawer walls hold the partitioning material firmly in place
- perforated drawer bases enable slotted dividers, metal separators, dividers, holding pins or milling cutter holders to be optionally screwed in place

	Depth 27 E			Depth 36 E							
Lista Units	18 x 27 E	27 x 27 E	36 x 27 E	54 x 27 E	18 x 36 E	27 x 36 E	36 x 36 E	45 x 36 E	54 x 36 E	64 x 36 E	78 x 36 E
Cabinet floor area mm	411 x 572	564 x 572	717 x 572	1023 x 572	411 x 725	564 x 725	717 x 725	870 x 725	1023 x 725	1193 x 725	1431 x 725
Drawer	306 x 459	459 x 459	612 x 459	918 x 459	306 x 612	459 x 612	612 x 612	765 x 612	918 x 612	1088 x 612	1326 x 612



Key Lock

- standard locking system with replaceable cylinders including two keys with key number
- easily adapted to existing locking systems
- can be used as master key locking system (max. 100 cylinders) or as separate or combined locking system



Code Lock

- locking system with 4 to 6-digit numeric combination
- direct access without a key
- up to 19 different user codes
- works for several years without changing the battery
- can be installed with master key function and master code



Remote Lock / Remote Lock Mobile

- locking system using hand-held radio transmitter for stationary or mobile cabinets
- programmable access rights and locking hierarchies
- self-locking system provides maximum security at minimum cost



Access control

A simple electronic control in the form of a modular access control system can also be installed (LISTA Cabinet Control, LISTA Drawer Control or LISTA Parts Control)

LISTA Electronic Control see p. 46

You can easily change from the standard Key Lock system to the locking system with numeric Code Lock at any time.

Flexibly adaptable



Variable raised edges

18

- raised edges on three sides of stationary cabinets for simple and easy cleaning
- raised edges on four sides of mobile cabinets to protect the goods being transported



Punch out

- housing covers with pre-perforated holes which can be punched out
- for retrofitting with a table top or second drawer cabinet on top



Base/forklift base

- optional base and forklift base (for drawer cabinets with a width of 36 E and over)
- makes it easy to adjust the height of the drawer cabinet
- enables the loaded cabinet to be lifted and moved with a forklift truck



Mobile cabinets

Our mobile cabinets are supplied with:

- raised edges on all four sides and push-bar
- black ribbed mat
- two swivel castors with brakes
- two fixed castors and single-drawer locking mechanism

Stationary cabinets can be converted to mobile cabinets at any time.





Individual configuration options

As standard, LISTA drawer cabinets are available in seven different widths, two depths and a variety of heights. The configuration options in terms of size, equipment, locking system, colour and drawer partitions are almost unlimited.

Our drawer cabinets can be combined individually to suit any working environment in order to make maximum use of available space. They can be extended at any time and therefore offer a scaleable solution tailored to your needs.

Typical configurations



Configuration as a drawer cabinet



Configuration as a drawer cabinet with recessed hinged door, pull-out shelves and adjustable shelves



Configuration as a drawer cabinet with drawers, recessed hinged door, pull-out shelves and adjustable shelves



Configuration as a mobile drawer cabinet



Configuration as a picking trolley with raised edges and push-bar



ESD version available on request

Outstanding safety features



Single drawer opening as standard

- prevents the cabinet from tipping over by blocking all other drawers when one drawer is pulled out
- allows for drawers to be moved around into a different arrangement at any time



Flush drawer front

- drawer handles with side covers which sit snugly within the front profile
- look good and are safe



Safety catches

- comply with all regulations against drawers accidentally falling out of cabinets
- reduce the risk of injuries at the workplace
- can easily be deactivated in order to move individual drawers



Information on load capacity

- the load capacity (75 or 200 kg) is inscribed on the drawer runners
- increased safety

Extra safety for stationary and mobile cabinets



Safety catch on right

- our standard safety catch for all mobile cabinets
- can be operated with one hand



Single safety catch on the right and left

- especially suitable for mobile equipment
- both hands are needed to operate them



Double safety catch

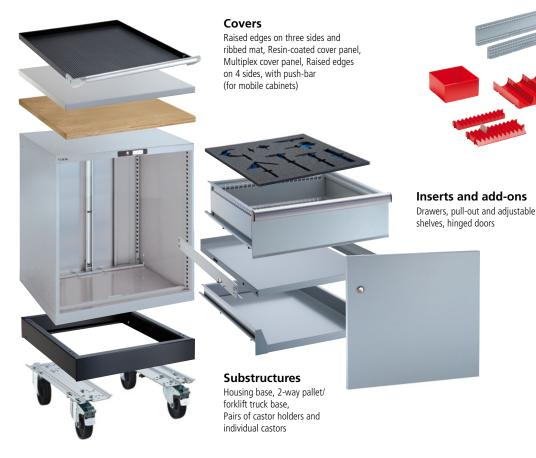
- has all the same features as the single safety catch on the left and the right
- easier to use since it can be operated with one hand



Lilo locking device

- with external lever for fixing the fully laden drawer in either open or closed position
- for a drawer load capacity of 200 kg

Countless configuration options



Partition material

Slotted dividers, separators, trough walls, metal separators, label holders, plastic boxes and trough separators, milling cutter holders and holding pins, non-slip mats, foam inserts and much more.

· 🖨 125555

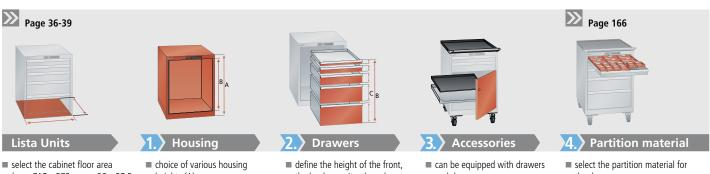
Locking systems

Key Lock, Code Lock or, on request, Remote Lock/Remote Lock mobile

Order preconfigured models



... or configure and order cabinets individually



- select the cabinet floor area (e. g. $717 \times 572 \text{ mm} = 36 \times 27 \text{ E}$ or 717 x 725 mm = 36 x 36 E)
- LISTA Unit E x E = a unit of measure which helps to choose drawers and partition materials
- heights (A)
- the choice of housing always includes the choice of the preferred locking system and the colour
- the load capacity, the colour and the type of safety catch
- sum of the drawer front heights (C) = clear height (B) (seediagram)
- and doors
- select the cabinet accessories
- mobile cabinets must have a drawer safety catch and a push-bar
- the drawers
- N.B.: take the drawer height and usable surface into account!

20 www.lista.com © 2015



12 standard colours

Maximum flexibility thanks to free choice of colours

All products with a choice of colours are available in 12 standard colours and 6 colour combinations without surcharge. The three-digit colour code (e.g. .010) forms part of the article number. When ordering, please complete the article number by adding the desired three-digit colour code (e.g. .70.701.010). Housings and drawers can also be ordered in different colours.







.020 Light grey RAL 7035



.030 Reseda green RAL 6011



.040 Capri blue RAL 5019



.050 Metallic grey NCS S 6502-B



.060 Black NCS S 9000-N







.080 Pigeon grey NCS S 4502-B



.090 Gentian violet RAL 5010



.100 Signal blue RAL 5005



.110 Pure white RAL 9010



.180 Grey white RAL 9002

6 colour combinations



Light grey RAL 7035 Light blue RAL 5012



Light grey
RAL 7035
Signal blue
RAL 5005



Light grey
RAL 7035
Metallic grey
NCS S 6502-B



Metallic grey
NCS S 6502-B
Light grey
RAL 7035



Light grey
RAL 7035
Ruby red
RAL 3003

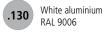


Ruby red
RAL 3003
Metallic grey
NCS S 6502-B

An additional 12 predefined colours

(at extra cost)

















.230 Pebble grey RAL 7032

.240 Flame red RAL 3000





Your individual choice of colour on request

LISTA is able to deliver any individual colour on request. In addition to the existing standard and predefined colours, it is also possible to produce your desired product in any colour you choose on request.



Due to the printing process, these colour samples may deviate from the original colours.







Art. no. **78.423.070** Ruby red, RAL 3003 (excluding partition material)

Mobile cabinets

All mobile drawer cabinets on these two pages are equipped with:

- 1 raised edge on 4 sides and ribbed mat,
- 1 push-bar, 1 pair castor holders with nylon castors Ø 100 mm, Drawer safety catch on right, Load capacity 400 kg

number in the table (e.g. **78.467.**XXX**.C**).

When ordering a drawer cabinet on these two pages with **Code Lock**, please add the suffix "**C**" to the article

18 x 27 E	W	411 mm D 7	572	mm	
306 x 459 mm	н	Number of drawers mm	kq	6	Art. no.
	283	2: 1x50/1x150	75	Key Lock	78.400.XXX
	283	2 : 2x100	75	Key Lock	78.402.XXX
	283	3 : 1x50 / 2x75	75	Key Lock	78.404.XXX
	383	3 : 1x50 / 1x100 / 1x150	75	Key Lock	78.406.XXX
	383	3 : 2x75 / 1x150	75	Key Lock	78.408.XXX
	383	4 : 1x50 / 2x75 / 1x100	75	Key Lock	78.410.XXX
	533	4 : 1x50 / 1x100 / 2x150	75	Key Lock	78.414.XXX
	700	3 : 1x100 / 1x200 / 1x300	75	Key Lock	78.418.XXX
	700	5 : 2x75 / 3x150	75	Key Lock	78.420.XXX
	723	4 : 1x50 / 1x100 / 2x150	75	Key Lock	78.423.XXX
	723	5 : 2 x 50 / 2 x 100 / 1 x 150	75	Key Lock	78.425.XXX
	840	6 : 2x50 / 2x75 / 2x150	75	Key Lock	78.427.XXX



















ΗT	Number of drawers mm	kg		Art. no. 🛚 🐫
283	2 : 1x50/1x150	75	Key Lock	78.461.XXX
283	2 : 2 x 100	75	Key Lock	78.463.XXX
283	3 : 2x50 / 1x100	75	Key Lock	78.465.XXX

383	2 : 1 x 100 / 1 x 200	75	Key Lock	78.467.XXX	
383	3 : 1 x 50 / 1 x 100 / 1 x 150	75	Key Lock	78.469.XXX	
383	4 : 1 x 50 / 2 x 75 / 1 x 100	75	Key Lock	78.471.XXX	

700 6 : 1 x 50 / 2 x 75 / 2 x 100 / 1 x 200 75 Key Lock 78.4	36.XXX
--	--------

800	4 : 2x100 / 1x200 / 1x300	75	Key Lock	78.289.XXX	
800	5 : 1x50 / 2x100 / 1x150 / 1x300	75	Key Lock	78.882.XXX	

850	4 : 1x 100 / 1x 150 / 1x 200 / 1x 300	75	Key Lock	79.380.XXX	
850	5 : 1x100 / 3x150 / 1x200	75	Key Lock	14.256.XXX	S
850	6 : 2x75 / 2x100 / 2x200	75	Key Lock	14.258.XXX	S
850	6 : 1x 50 / 2x 100 / 2x 150 / 1x 200	75	Key Lock	78.953.XXX	
850	7 : 2x75 / 3x100 / 2x150	75	Key Lock	14.252.XXX	S
850	8 : 1 x 50 / 2 x 75 / 4 x 100 / 1 x 150	75	Key Lock	14.250.XXX	S

840	6 : 2 x 50 / 2 x 75 / 2 x 150	75	Key Lock	78.493.XXX
723	5 : 1x50 / 2x75 / 1x100 / 1x150	75	Key Lock	78.491.XXX
723	4 : 1x50 / 1x75 / 1x125 / 1x200	75	Key Lock	78.489.XXX

890	5 : 4 x 100 / 1 x 200	75	Key Lock	14.249.XXX	
890	6 : 1 x 50 / 2 x 75 / 2 x 100 / 1 x 200	75	Key Lock	14.247.XXX	
890	6 : 2x75 / 3x100 / 1x150	75	Key Lock	14.245.XXX	

Art. no. **14.252.010**Light blue, RAL 5012
(excluding partition material)



Art. no. **14.245.020** Light grey, RAL 7035 (excluding partition material)

S LISTA quick delivery range

These LISTA products in the colours light blue (.010) and light grey (.020) are available ex-works at short notice.



Light blue RAL 5012



Light grey RAL 7035

Drawer cabinets I stationary and mobile



36 x 27 E

W → 717 mm

D 7 572 mm





ΗT	Number of drawers mm	kg		Art. no. 🞇
700	5 : 1x50 / 2x100 / 1x150 / 1x200	75	Key Lock	78.556.XXX
700	5 : 2x75 / 2x100 / 1x250	75	Key Lock	78.560.XXX
700	6 : 2 x 75 / 3 x 100 / 1 x 150	75	Key Lock	78.564.XXX



850	7 : 1 x 50 / 2 x 75 / 2 x 100 / 1 x 150 / 1 x 200	75	Key Lock	78.568.XXX
850	7 : 2 x 75 / 2 x 100 / 2 x 125 / 1 x 150	75	Key Lock	78.572.XXX
850	8 : 4 x 75 / 3 x 100 / 1 x 150	75	Key Lock	78.576.XXX



1000	7 : 1x50 / 2x75 / 2x100 / 1x200 / 1x300	75	Key Lock	78.580.XXX
1000	8 : 2x75 / 2x100 / 3x150 / 1x200	75	Key Lock	78.584.XXX
1000	8 : 1x50 / 2x75 / 3x100 / 1x150 / 1x250	75	Key Lock	78.588.XXX



962	5 : 1x50 / 2x100 / 1x150 / 1x200	75	Key Lock	78.604.XXX
962	5 : 2x75 / 2x100 / 1x250	75	Key Lock	78.608.XXX
962	6 : 2 x 75 / 3 x 100 / 1 x 150	75	Key Lock	78.606.XXX

Mobile cabinets

All mobile drawer cabinets on these two pages are equipped with:

1 raised edge on four sides including ribbed mat, 1 push-bar, 1 pair of castor holders with rubber castors Ø 160 mm, single drawer safety catch on the right, load capacity 600 kg

a = load capacity

a = locking system









When ordering a drawer cabinet on these two pages with **Code Lock**, please add the suffix **"C"** to the article number in the table (e.g. **78.467.**XXX**.C**).



Art. no. **78.608.030** Reseda green, RAL 6011 (excluding partition material)





54 x 27 E	W → 1023 mm	D 7 572 mm









ΗT	Number of drawers mm	kg		Art. no. 🞇
850	5 : 3 x 100 / 1 x 150 / 1 x 300**	75	Key Lock	78.742.XXX
850	5 : 3 x 100 / 1 x 150 / 1 x 300	200	Key Lock	78.744.XXX
850	6 : 2x75 / 2x100 / 1x150 / 1x250**	75	Key Lock	78.746.XXX
850	6 : 2x75 / 2x100 / 1x150 / 1x250	200	Key Lock	78.748.XXX
850	7 : 1x50 / 2x75 / 2x100 / 1x150 / 1x200	75	Key Lock	78.750.XXX
850	7 : 1x50* / 2x75 / 2x100 / 1x150 / 1x200	200	Key Lock	78.752.XXX
1000	6 : 3 x 100 / 2 x 150 / 1 x 300**	75	Key Lock	78.754.XXX
1000	6 : 3 x 100 / 2 x 150 / 1 x 300	200	Key Lock	78.756.XXX
1000	7 : 2x75 / 1x100 / 3x150 / 1x200	75	Key Lock	78.758.XXX
1000	7 : 2x75 / 1x100 / 3x150 / 1x200	200	Key Lock	78.760.XXX
1000	8: 2x75 / 4x100 / 1x150 / 1x200	75	Key Lock	78.762.XXX
1000	8 : 2x75 / 4x100 / 1x150 / 1x200	200	Key Lock	78.764.XXX
1450	9 : 2x75 / 2x100 / 2x150 / 2x200 / 1x300**	75	Key Lock	78.766.XXX
1450	9 : 2x75 / 2x100 / 2x150 / 2x200 / 1x300	200	Key Lock	78.768.XXX
1450	10 : 2x75 / 3x100 / 2x150 / 3x200	75	Key Lock	78.770.XXX
1450	10 : 2x75 / 3x100 / 2x150 / 3x200	200	Key Lock	78.772.XXX
1450	11 : 2x75 / 5x100 / 2x150 / 2x200	75	Key Lock	78.774.XXX
1450	11 : 2x75 / 5x100 / 2x150 / 2x200	200	Key Lock	78.776.XXX
962	4 : 1 x 100 / 2 x 150 / 1 x 200	75	Key Lock	78.778.XXX
962	5 : 2x75 / 1x100 / 1x150 / 1x200	75	Key Lock	78.780.XXX
962	6 : 2x75 / 3x100 / 1x150	75	Key Lock	78.782.XXX



Art. no. **78.770.020** Light grey, RAL 7035 (excluding partition material)

25

^{*} Load capacity max. 75 kg

^{**} Load capacity 200 kg

Drawer cabinets I stationary and mobile









Art. no. 78.459.512 Housing: Light grey, RAL 7035 Fronts: Ruby red, RAL 3003 (excluding partition material)

Art. no. **78.449.010** Light blue, RAL 5012 (excluding partition material)

Art. no. **78.439.512.C** Housing: Light grey, RAL 7035 Fronts: Ruby red, RAL 3003 (excluding partition material)

18 x 36 E W → 411 mm D 7 725 mm 306 x 612 mm Number of drawers mm Art. no. kg 283 2: 1x50/1x150 75 78.431.XXX Key Lock 283 **2**: 2 x 100 75 Key Lock 78.433.XXX 283 3: 1x50 / 2x75 75 Key Lock 78.435.XXX 383 3: 2x75 / 1x150 75 Key Lock 78.437.XXX 383 **3**: 1x50 / 1x100 / 1x150 Key Lock 78.439.XXX 75 **4**: 1 x 50 / 2 x 75 / 1 x 100 383 75 Key Lock 78.441.XXX 700 **3**: 2x150 / 1x300 75 Key Lock 78.447.XXX 700 **5**: 2x75 / 3x150 75 Key Lock 78.449.XXX





723	4 : 1 x 50 / 1 x 100 / 2 x 150	75	Key Lock	78.453.XXX
723	5 : 2x50 / 2x100 / 1x150	75	Key Lock	78.455.XXX



840	6 : 2x50 / 2x75 / 2x150	75	Key Lock	78.457.XXX	
890	5 : 2x75 / 3x150	75	Key Lock	78.459.XXX	

Mobile cabinets

All mobile drawer cabinets on this page are equipped with:

- 1 raised edge on 4 sides and ribbed mat,
- 1 push-bar,
- 1 pair castor holders with nylon castors Ø 100 mm, Drawer safety catch on right, Load capacity 400 kg



Drawer cabinets I stationary and mobile

















ΗT	Number of drawers mm	kg		Art. no. 🛚 🐫
283	2 : 1x50/1x150	75	Key Lock	78.497.XXX
283	2 : 2 x 100	75	Key Lock	78.499.XXX

383	3 : 1 x 50 / 1 x 100 / 1 x 150	75	Key Lock	14.437.XXX	
383	3 : 2 x 75 / 1 x 150	75	Key Lock	78.505.XXX	

533	4 : 1 x 50 / 2 x 100 / 1 x 200	75	Key Lock	15.009.XXX	
533	5 : 1 x 50 / 2 x 75 / 1 x 100 / 1 x 150	75	Key Lock	78.511.XXX	

700	5 : 2x75 / 1x100 / 1x150 / 1x200	75	Key Lock	78.518.XXX	
700	4 : 1 x 100 / 2 x 150 / 1 x 200	75	Key Lock	14.350.XXX	S
700	6 : 1x50 / 2x75 / 2x100 / 1x200	75	Key Lock	14.352.XXX	S

800	4 : 2 x 100 / 1 x 200 / 1 x 300	75	Key Lock	14.371.XXX	S
800	5 : 1x50 / 2x100 / 1x150 / 1x300	75	Key Lock	14.368.XXX	S
800	6 : 2x75 / 2x100 / 1x150 / 1x200	75	Key Lock	78.522.XXX	
800	7 : 1x50 / 2x75 / 2x100 / 2x150	75	Key Lock	14.354.XXX	S
800	7 : 2x75 / 4x100 / 1x150	75	Key Lock	14.367.XXX	S
800	1: 1x100 + 1 door 600, right / 1 adjustable shelf / 1 pull-out shelf	75	Key Lock	78.524.XXX	

850	4 : 3 x 150 / 1 x 300	75	Key Lock	78.525.XXX
850	5 : 1x50 / 2x100 / 1x200 / 1x300	75	Key Lock	78.527.XXX
850	6 : 1x75 / 3x100 / 1x125 / 1x250	75	Key Lock	78.529.XXX
850	5 : 2x100 / 1x150 / 2x200	75	Key Lock	14.399.XXX
850	6 : 1 x 50 / 2 x 100 / 2 x 150 / 1 x 200	75	Key Lock	14.407.XXX
850	7 : 1 x 50 / 2 x 75 / 2 x 100 / 1 x 150 / 1 x 200	75	Key Lock	14.404.XXX
850	7 : 2x75 / 3x100 / 2x150	75	Key Lock	14.405.XXX
850	8: 1 x 50 / 2 x 75 / 4 x 100 / 1 x 150	75	Key Lock	14.403.XXX

Art. no. **14.367.519.C** Housing: Light grey, RAL 7035 Fronts: Metallic grey, NCS S 6502-B (excluding partition material)



S

S

Accessories see p. 38



Equipped with drawers and doors

Drawer cabinets can optionally be fitted with drawers and a door. Because the door is recessed, special pull-out shelves are used. As standard, the two locks have different keys. Identical locks or a Code Lock locking system are available on request (Code Lock is not available for doors).

a = locking system

⁼ load capacity

Art. no. **78.524.522** Housing: Ruby red, RAL 3003 Fronts: Metallic grey, NCS S 6502-B (excluding partition material)





27 x 36 E









Н↑	Number of drawers mm	kg	•	Art. no. 🞇
723	4 : 1x50 / 2x100 / 1x200	75	Key Lock	14.281.XXX
723	5 : 2x50 / 2x100 / 1x150	75	Key Lock	14.331.XXX
723	6: 2 x 50 / 2 x 75 / 2 x 100	75	Key Lock	14 347 XXX



890	5 : 2x75 / 1x100 / 1x150 / 1x200	75	Key Lock	78.546.XXX	
890	6 : 1x50 / 2x75 / 2x100 / 1x200	75	Key Lock	78.548.XXX	

990	5 : 1x50 / 2x100 / 1x150 / 1x300	75	Key Lock	14.374.XXX	S
990	5 : 3 x 100 / 2 x 200	75	Key Lock	14.397.XXX	
990	7 : 1x50 / 2x75 / 2x100 / 2x150	75	Key Lock	14.372.XXX	S
990	7 : 2x75 / 4x100 / 1x150	75	Key Lock	14.373.XXX	S



760	3: 1 x 50 / 1 x 100 / 1 x 150 / 1 set of support brackets (upper)	75	Key Lock	70.632.XXX
760	1 adjustable shelf	75	-	78.216.XXX



810	1 adjustable shelf	75	-	70.633.XXX
-----	--------------------	----	---	------------

Art. no. **14.373.512** Housing: Light grey, RAL 7035 Fronts: Ruby red, RAL 3003 (excluding partition material)

Mobile cabinets

All mobile drawer cabinets on this page are equipped with:

- 1 raised edge on 4 sides and ribbed mat,
- 1 push-bar,

S

1 pair castor holders with nylon castors Ø 100 mm, Drawer safety catch on right, Load capacity 400 kg







When ordering a drawer cabinet on these two pages with **Code Lock**, please add the suffix **"C"** to the article number in the table (e.g. **78.467.XXX.C**).

LISTA quick delivery range

These LISTA products in the colours light blue (.010) and light grey (.020) are available ex-works at short notice.





Light grey RAL 7035



Drawer cabinets I stationary and mobile



Art. no. **14.505.514.C** Housing: Light grey, RAL 7035 Fronts: Light blue, RAL 5012 (excluding partition material)

36 x 36 E	W → 717 mm	D 7 725 mm
	7	



ΗΛ	Number of drawers mm	kg		Art. no. 🞇	
800	4 : 1x100 / 2x150 / 1x300	75	Key Lock	78.632.XXX	
800	6 : 2x75 / 2x100 / 1x150 / 1x200	75	Key Lock	78.636.XXX	





850	4 : 1x100 / 1x150 / 1x200 / 1x300	75	Key Lock	79.382.XXX	
850	4 : 1x100 / 1x150 / 1x200 / 1x300	200	Key Lock	79.498.XXX	
850	5 : 1x50 / 2x100 / 1x200 / 1x300	75	Key Lock	14.411.XXX	
850	5 : 1x50*/2x100/1x200/1x300	200	Key Lock	14.505.XXX	
850	5 : 1x100 / 3x150 / 1x200	75	Key Lock	14.410.XXX	S
850	5 : 1 x 100 / 3 x 150 / 1 x 200	200	Key Lock	14.504.XXX	S
850	7 : 1 x 50 / 2 x 75 / 2 x 100 / 1 x 150 / 1 x 200	75	Key Lock	78.640.XXX	
850	7 : 1 x 50* / 2 x 75 / 2 x 100 / 1 x 150 / 1 x 200	200	Key Lock	78.642.XXX	
850	7 : 2x75 / 3x100 / 2x150	75	Key Lock	14.409.XXX	S
850	7 : 2x75 / 3x100 / 2x150	200	Key Lock	14.503.XXX	S
850	8: 1x50/2x75/4x100/1x150	75	Key Lock	14.408.XXX	S
850	8: 1x50*/2x75/4x100/1x150	200	Key Lock	14.502.XXX	S

^{*} Load capacity max. 75 kg





LISTA quick delivery range These LISTA products in the colours light blue (.010) and light grey (.020) are available ex-works at short notice.



Light blue RAL 5012



Light grey RAL 7035





Art. no. 13.106.522 Housing: Ruby red, RAL 3003 Fronts: Metallic grey, NCS S 6502-B (excluding partition material)

36 x 36 E

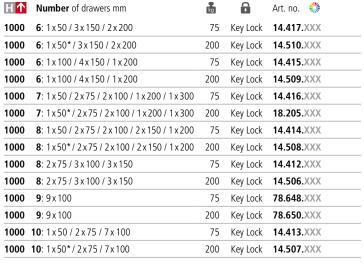
612 x 612 mm

















1000	9 : 9 x 100	/5	Key Lock	78.648.XXX	
1000	9 : 9 x 100	200	Key Lock	78.650.XXX	
1000	10 : 1 x 50 / 2 x 75 / 7 x 100	75	Key Lock	14.413.XXX	S
1000	10 : 1x50*/2x75/7x100	200	Key Lock	14.507.XXX	S
1450	9 : 2x75 / 2x100 / 2x150 / 2x200 / 1x300	75	Key Lock	78.309.XXX	
1450	9 : 2x75 / 2x100 / 2x150 / 2x200 / 1x300	200	Key Lock	14.511.XXX	
1450	9 : 3 x 100 / 5 x 150 / 1 x 300	75	Key Lock	78.311.XXX	S
1450	9 : 3 x 100 / 5 x 150 / 1 x 300	200	Key Lock	13.106.XXX	S
1450	10 : 1 x 50 / 5 x 100 / 4 x 200	75	Key Lock	78.313.XXX	S
1450	10 : 1x50*/5x100/4x200	200	Key Lock	14.512.XXX	S
962	5: 1x50 / 2x100 / 1x150 / 1x200	75	Key Lock	78.652.XXX	

1112 7: 2x75 / 2x100 / 2x125 / 1x150

8: 4x75 / 3x100 / 1x150

Mobile cabinets

S

S

S

S

S

S

All mobile drawer cabinets on this page are equipped with:

1 raised edge on 4 sides and ribbed mat, 1 push-bar,

1 pair castor holders with rubber castors Ø 160 mm, Drawer safety catch on right, Load capacity 600 kg



Art. no. 78.668.090 Gentian blue, RAL 5010 (excluding partition material)



Key Lock 78.666.XXX

78.668.XXX

Key Lock

75

Drawer cabinets I stationary



78.694.XXX

78.696.XXX

45 x 36 E





1000 7: 1x50 / 2x75 / 2x100 / 1x200 / 1x300 75 Key Lock

1000 7: 1x50*/2x75/2x100/1x200/1x300 200 Key Lock



ΗT	Number of drawers mm	kg	a	Art. no. 🞇
850	7 : 1x50 / 2x75 / 2x100 / 1x150 / 1x200	75	Key Lock	78.686.XXX
850	7 : 1x50*/2x75/2x100/1x150/1x200	200	Key Lock	78.688.XXX
850	7 : 2x75 / 2x100 / 2x125 / 1x150	75	Key Lock	78.690.XXX
850	7 : 2x75 / 2x100 / 2x125 / 1x150	200	Key Lock	78.692.XXX
850	8 : 4x75 / 3x100 / 1x150	75	Key Lock	78.682.XXX
850	8: 4x75 / 3x100 / 1x150	200	Key Lock	78.684.XXX



			.,	
1000	8: 1x50 / 2x75 / 3x100 / 1x150 / 1x250**	75	Key Lock	78.698.XXX
1000	8 : 1x50*/2x75/3x100/1x150/1x250	200	Key Lock	78.700.XXX
1000	8: 3x50/2x75/2x100/1x150/1x250**	75	Key Lock	78.702.XXX
1000	8: 3x50*/2x75/2x100/1x150/1x250	200	Key Lock	78.704.XXX
1450	9 : 3 x 100 / 5 x 150 / 1 x 300**	75	Key Lock	78.706.XXX
1450	9 : 3 x 100 / 5 x 150 / 1 x 300	200	Key Lock	78.708.XXX
1450	9 : 9 x 150	75	Key Lock	78.710.XXX
1450	9 : 9 x 150	200	Key Lock	78.712.XXX
1450	13 : 4x75 / 6x100 / 3x150	75	Key Lock	78.714.XXX
1450	13 : 4x75 / 6x100 / 3x150	200	Kev Lock	78.716.XXX



^{*} Load capacity max. 75 kg ** Load capacity 200 kg





Art. no. **78.716.010** Light blue, RAL 5012 (excluding partition material)



54 x 36 E









ΗT	Number of drawers mm	kg		Art. no. 🞇
850	5 : 3 x 100 / 1 x 150 / 1 x 300**	75	Key Lock	78.796.XXX
850	5 : 3 x 100 / 1 x 150 / 1 x 300	200	Key Lock	78.798.XXX
850	6 : 2x75 / 2x100 / 1x150 / 1x250**	75	Key Lock	78.800.XXX
850	6 : 2x75 / 2x100 / 1x150 / 1x250	200	Key Lock	78.802.XXX
850	7 : 1x50 / 2x75 / 2x100 / 1x150 / 1x200	75	Key Lock	78.804.XXX
850	7 : 1x50*/2x75/2x100/1x150/1x200	200	Key Lock	78.806.XXX







1000	5 : 2 x 100 / 2 x 200 / 1 x 300**	75	Key Lock	79.390.XXX
1000	5 : 2x100 / 2x200 / 1x300	200	Key Lock	79.392.XXX
1000	6 : 1 x 100 / 4 x 150 / 1 x 200	75	Key Lock	78.291.XXX
1000	6 : 1 x 100 / 4 x 150 / 1 x 200	200	Key Lock	14.515.XXX
1000	7 : 1x50 / 2x75 / 2x100 / 1x200 / 1x300**	75	Key Lock	78.292.XXX
1000	7 : 1x50*/2x75/2x100/1x200/1x300	200	Key Lock	14.516.XXX
1000	8: 1 x 50 / 2 x 75 / 2 x 100 / 2 x 150 / 1 x 200	75	Key Lock	78.293.XXX
1000	8: 1x50*/2x75/2x100/2x150/1x200	200	Key Lock	12.541.XXX
1000	8: 2x75 / 3x100 / 3x150	75	Key Lock	78.294.XXX
1000	8: 2x75/3x100/3x150	200	Key Lock	14.513.XXX
1000	10 : 1 x 50 / 2 x 75 / 7 x 100	75	Key Lock	78.295.XXX
1000	10 : 1x50*/2x75/7x100	200	Key Lock	14.514.XXX

1450	9 : 2x75 / 2x100 / 2x150 / 2x200 / 1x300**	75	Key Lock	78.296.XXX
1450	9 : 2x75 / 2x100 / 2x150 / 2x200 / 1x300	200	Key Lock	12.550.XXX
1450	9 : 3 x 100 / 5 x 150 / 1 x 300**	75	Key Lock	78.297.XXX
1450	9 : 3 x 100 / 5 x 150 / 1 x 300	200	Key Lock	14.518.XXX
1450	10 : 1 x 50 / 5 x 100 / 4 x 200	75	Key Lock	78.298.XXX
1450	10 : 1 x 50* / 5 x 100 / 4 x 200	200	Key Lock	14.519.XXX

LISTA quick delivery range

These LISTA products in the colours light blue (.010) and light grey (.020) are available ex-works at short notice.



Light blue RAL 5012



Light grey RAL 7035



Art. no. **14.516.514** Housing: Light grey, RAL 7035 Fronts: Light blue, RAL 5012 (excluding partition material)



Drawer cabinets I stationary





HΥ	Number of drawers mm	kg			
1000	7 : 2x75 / 2x100 / 1x150**/ 2x200**	75	Key Lock	78.826.XXX	
1000	7 : 2x75 / 2x100 / 1x150 / 2x200	200	Key Lock	78.828.XXX	
1000	8: 2x75 / 4x100 / 1x150**/ 1x200**	75	Key Lock	78.830.XXX	
1000	8: 2x75 / 4x100 / 1x150 / 1x200	200	Key Lock	78.832.XXX	
1000	8: 2x75/3x100/3x150**	75	Key Lock	78.834.XXX	
1000	8: 2x75/3x100/3x150	200	Key Lock	78.836.XXX	



1450	10 : 2 x 150 / 1 x 125 / 1 x 75 / 3 x 100 / 1 x 150 / 2 x 200	200	Key Lock	78.838.XXX	
1450	11 : 1x150 / 1x125 / 1x75 / 5x100 / 2x150 / 1x200	200	Key Lock	78.840.XXX	
1450	12 : $\frac{1 \times 150}{5 \times 100} / \frac{1 \times 125}{3 \times 75} / \frac{125}{5 \times 100} / \frac{11}{11 \times 150} / \frac{11}{11 \times 150} $	200	Key Lock	78.842.XXX	

^{**} Load capacity 200 kg

Art. no. **78.842.514** Housing: Light grey, RAL 7035 Fronts: Light blue, RAL 5012 (excluding partition material)



78 x 36 E W → 1431 mm D 77 725 mm 1326 x 612 mm ΗT Number of drawers mm kg 1000 **5**: 2x100 / 2x200**/ 1x300** Key Lock 75 79.492.XXX 1000 **5**: 2 x 100 / 2 x 200 / 1 x 300 Key Lock 79.494.XXX **7**: 2x75 / 2x100 / 1x150**/ 2x200** 1000 75 Key Lock 78.856.XXX 1000 7: 2x75 / 2x100 / 1x150 / 2x200 Key Lock 78.858.XXX 200 1000 8: 2x75 / 4x100 / 1x150**/ 1x200** 75 Key Lock 78.860.XXX 8: 2x75 / 4x100 / 1x150 / 1x200 1000 200 Key Lock 78.862.XXX 2x150/1x125/1x75/ **1450 10**: $\frac{2 \times 150}{3 \times 100} / 1 \times 150 / 2 \times 200$ 200 78.868.XXX Key Lock 1450 11: 1x150 / 1x125 / 1x75 / 5x100 / 2x150 / 1x200 200 Key Lock 78.870.XXX **1450 12**: $\frac{1 \times 150 / 1 \times 125 / 3 \times 75 /}{5 \times 100 / 1 \times 150 / 1 \times 200}$ 78.872.XXX 200 Key Lock



article number in the table

(e.g. 78.467.XXX.C).



Cabinet housing with locking systems

To lock all drawers simultaneously, the cabinet housing can be customised with the electronic Key Lock or Code Lock.

Housing with Key Lock

The standard locking system with replaceable cylinders makes it easy to adapt to existing locking systems. The lock secures all drawers at the same time.



Housing with Code Lock

Here the lock is replaced by a numeric combination. A simple four to six-digit numeric combination is sufficient to open the drawer cabinets.



When ordering a cabinet housing with Code Lock, please add the suffix "C" to the article number in the table (e.g. 71.088.XXX.C).



Drawers

Drawers with different front heights can be incorporated into the same cabinet housing in any order. The insides of the drawer walls are all fitted with a slotted grid in units (E) of 17 mm, which means each drawer can be partitioned as required.



Drawer safety catches

Standard: standard model including single drawer safety catch (all article numbers from the table).

Safety catch on right: the minimum requirement for mobile drawer cabinets. One-sided drawer safety catch on the right can be released with one hand and prevents accidental opening of drawers even if the cabinet is unlocked.



When ordering a single safety catch on the right, please add the suffix "R" to the article number in the table (e.g. 72.034.XXX.R).

Ordering tips

When selecting drawers, the clear height of the cabinet housing defines the size. The sum of the drawer front heights (C) must be equal to the clear height (B) (see diagram).





For further accessories



see next page







Cabinet floor area mm $W \rightarrow \times D \nearrow$





Art. no.

71.070.XXX

71.071.XXX

71.072.XXX

71.073.XXX

71.074.XXX

71.075.XXX

71.076.XXX

71.077.XXX

27 x 27 E

Depth 27 E



717 x 572 mm

Art. no.

71.086.XXX

71.087.XXX

71.088.XXX

71.089.XXX

36 x 27 E



1023 x 572 mm

0

0

Art. no. 🞇

71.102.XXX

71.103.XXX

71.104.XXX

71.105.XXX \bigcirc

564 x 572 mm

411	x 572 mm	

Art. no. 🞇	
71.059.XXX	
71.060.XXX	

71.061.XXX

71.062.XXX

71.063.XXX

0

Clear Height 200 450 550

283 383 533 650 700 600 800 700

750 900

850

1000

1150

1325

1450

1625

503

75

100

125

150

200

250

300

1050

75 kg

Load capacity Drawer usable surface mm x D 7

height

28,5

49

76

76

126

176

226

276

Usable Shell

height

32,5

57,5

82,5

107,5

132.5

182.5

2325

282.5

71.401.XXX 71.064.XXX 1225

1350 1525

○ = on request

18 x 27









Art. no.

72.000.XXX

72.001.XXX

72.002.XXX

72.003.XXX

72.004.XXX

72.005.XXX













459 x 459 mi



459	X

	-		
459	X	459	n

612 x 459 m

72.049.XXX

72.051.XXX

72.053.XXX

72.055.XXX

72.044.XXX

m

459	X	4

72.012.XXX

72.013.XXX

72.015.XXX

72.017.XXX

72.019.XXX

72.021.XXX

72.023.XXX

72.025.XXX

72.014.XXX

612	X	4

`	
	040 450

459	X	4

2 x 459 mm	918 x 459 r

459 x 4	459	mm	6
Art. no.	**		Aı

612 x 459	mm

918	x 459	9 m
	ATTA.	

72.508.XXX

72.509.XXX

72.081.XXX

Art. no. 🞇
72.080.XXX
72.505.XXX
72.506.XXX
72.507.XXX

* Drawers with a front height of 50 mm must be placed in the top position

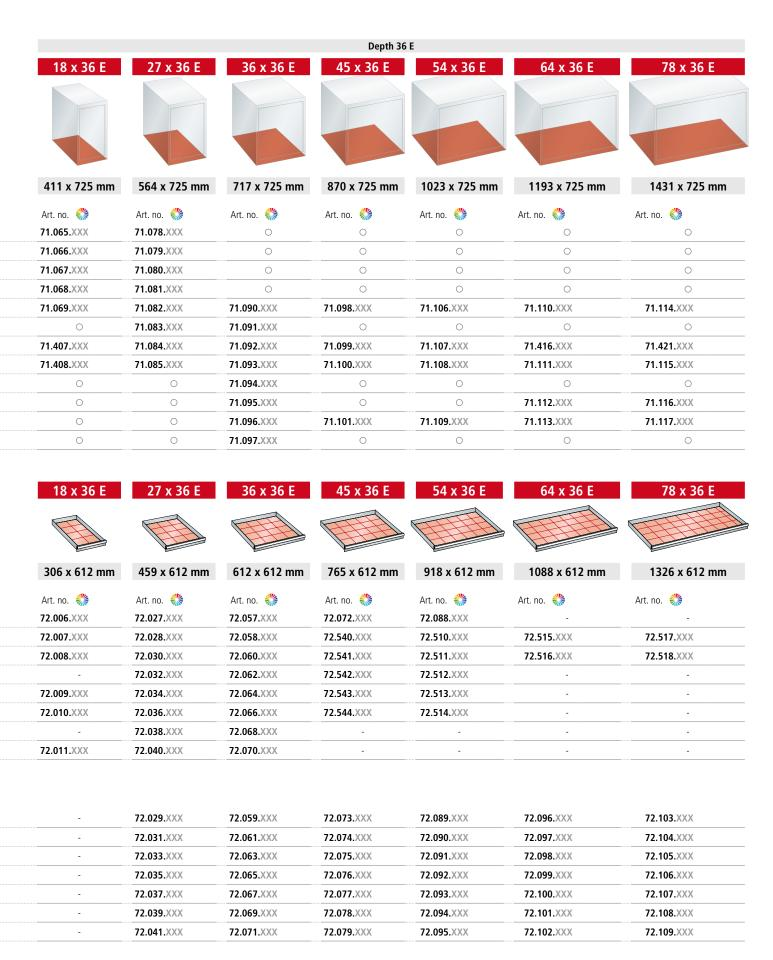
200	200 Kg	
-	Load o	apacity
75	57,5	49
100	82.5	76

Diaweis with a noi	it neight of 50 min	i illust be placed ill	the top position

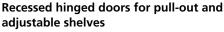
1	-
В	
	-
	-



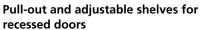








Made from sheet steel as a front closing option for the pullout and adjustable shelves built into the housing beneath the drawers. The sum of the hinged door front heights and all drawer front heights must be equal to the clear height of the cabinet housing.



Made from steel sheet, pigeon grey, NCS S 4502-B. Load capacity of pull-out shelf 75 kg, adjustable shelf 200 kg. Thanks to the 25 mm increments in the vertical supports of the cabinet housings, different shelves can be fitted in the same housing in any order.

Lista Units		18 x 27 E	27 x 27 E
Hinged doors, recess	ed*	Art. no. 🞇	Art. no. 🞇
Mounted on the right	H 450 mm	74.110.XXX	74.112.XXX
Mounted on the right	H 600 mm	74.111.XXX	74.113.XXX
Mounted on the left	H 450 mm	74.122.XXX	74.126.XXX
Mounted on the left	H 600 mm	74.123.XXX	74.127.XXX
+ cylinders with differe	nt keys	222.37	76.000

Depth 27 E

^{*} without cylinder; please order this separately

Adjustable shelf , H 75 mm Usable dimensions (W x D mm)	74.005.000 350 x 465	74.009.000 503 x 465
Pull-out shelf, H 100 mm	74.004.000	74.008.000
Usable dimensions (W x D mm)	281 x 459	434 x 459



Raised edges on 3 sides and ribbed mat

Made from sheet steel, black, NCS S 9000-N, including ribbed mat, black.

Cover panel, resin-coated

Surface and edging light grey, NCS S 1500-N, laminated chipboard (quality class E1), with melamine coating on both sides (manufactured according to standard EN 14322). 2 mm thick plastic edging on all sides. Including pre-drilled holes and fastening material.

Multiplex cover panel

Made of steamed beech veneers, glued in multiple layers and waterproof (DIN 68 705), bevelled edges, sanded, oiled and waxed surface. The panel is splash-proof, dirt-repellent and largely impervious to oil and grease. Including pre-drilled holes and fastening material.

Housing base

Made from sheet steel, as height compensation, black,

NCS S 9000-N.

2-way pallet/forklift truck base

Made from sheet steel for screwing to the underside of the housing, black, NCS S 9000-N. Base cover only for attaching as a cover on the front or rear.

Raised edges on 4 sides, with push-bar

Made from sheet steel, black, NCS S 9000-N, including ribbed mat, black. Push-bar consisting of a pair of plastic handle grips, RAL 9006 white aluminium, and aluminium tube Ø 25 mm, clear anodised.

Pair of castor holders

Consisting of 2 swivel castors with brakes and 2 fixed castors. Castor holders, sendzimir galvanised. Nylon castors black, rubber castors grey.



For safety reasons, mobile drawer cabinets must be fitted with a push-bar and a single drawer safety catch.

Raised edge with ribbed mat Dimensions (W x D x H mm)	74.023.000 411 x 572 x 20	74.025.000 564 x 572 x 20
Ribbed mat only Dimensions (W x D x H mm)	74.012.000 406 x 567 x 3	74.014.000 559 x 567 x 3

Resin-coated cover panel Dimensions (W x D x H mm)	74.140.000 411 x 572 x 22	17.268.000 564 x 572 x 22
Multiplex cover panel	12.590.000	12.592.000
Dimensions (W x D x H mm)	411 x 572 x 20	564 x 572 x 20

Dimensions (W x D mm)	74.045.000 411 x 540	7 4.049.000 564 x 540
Housing base, H 100 mm Dimensions (W x D mm)	74.046.000 411 x 540	74.050.000 564 x 540
Base , without cover, H 100 mm	-	-
Dimensions (W x D mm)		

Raised edge, H 53 mm Dimensions (W x D mm)/	74.034.000	74.036.000
	411 x 572/	564 x 572/
Direction of travel	<u>lengthwise</u>	lengthwise

with nylon castors*, Ø 100 mm	74.071.000	74.071.000
H/Load capacity kg/	137/400/	137/400/
Direction of travel	lengthwise	lengthwise
with rubber castors* Ø 100 mm	74.072.000	74.072.000
H/Load capacity kg/	137 / 400 /	137/400/
Direction of travel	lengthwise	lengthwise
with rubber castors*, Ø 160 mm H/Load capacity kg/ Direction of travel	- 	74.075.000 209/600/ lengthwise

Hauston bass 11 50



Art. no. *** 74.110.XXX 74.111.XXX 74.122.XXX 74.123.XXX 74.007.000 350 x 618 74.006.000 281 x 612	Art. no.	36 x 36 E Art. no. 74.128.XXX 74.129.XXX 74.130.XXX 74.131.XXX - 74.106.000 656 x 618	45 x 36 E Art. no.	54 x 36 E Art. no	64 x 36 E Art. no	78 x 36 E Art. no.
74.110.XXX 74.111.XXX 74.122.XXX 74.123.XXX 74.007.000 350 x 618 74.006.000 281 x 612	74.112.XXX 74.113.XXX 74.126.XXX 74.127.XXX 222.376.000 000, 74.011.000 503 x 618 74.010.000 434 x 612	74.128.XXX 74.129.XXX 74.130.XXX 74.131.XXX 74.106.000 656 x 618	- - - -	- - - -	- - - -	- - -
74.110.XXX 74.111.XXX 74.122.XXX 74.123.XXX 74.007.000 350 x 618 74.006.000 281 x 612	74.112.XXX 74.113.XXX 74.126.XXX 74.127.XXX 222.376.000 000, 74.011.000 503 x 618 74.010.000 434 x 612	74.128.XXX 74.129.XXX 74.130.XXX 74.131.XXX 74.106.000 656 x 618	- - - -	- - - -	- - - -	- - -
74.111.XXX 74.122.XXX 74.123.XXX 74.007.000 350 x 618 74.006.000 281 x 612	74.113.XXX 74.126.XXX 74.127.XXX 222.376.000 000, 74.011.000 503 x 618 74.010.000 434 x 612	74.129.XXX 74.130.XXX 74.131.XXX 74.106.000 656 x 618	-	-	-	-
74.123.XXX 74.007.000 350 x 618 74.006.000 281 x 612	74.127.XXX 222.376.000 000, 74.011.000 503 x 618 74.010.000 434 x 612	74.131.XXX 74.106.000 656 x 618	-	-	-	
74.007.000 350 x 618 74.006.000 281 x 612	74.011.000 503 x 618 74.010.000 434 x 612	74.106.000 656 x 618	-	-	- - -	
74.007.000 350 x 618 74.006.000 281 x 612	74.011.000 503 x 618 74.010.000 434 x 612	74.106.000 656 x 618	-	-	-	-
350 x 618 74.006.000 281 x 612 00 74.024.000	503 x 618 74.010.000 434 x 612	656 x 618	-	-	-	-
350 x 618 74.006.000 281 x 612 00 74.024.000	503 x 618 74.010.000 434 x 612	656 x 618	-	-	-	-
281 x 612 00 74.024.000	434 x 612	-	-	-	-	-
	74.026.000					
	74.026.000 0 564 x 725 x 20	74.028.000 717 x 725 x 20	74.029.000 870 x 725 x 20	74.031.000 1023 x 725 x 20	74.032.000 1193 x 725 x 20	74.033.000 1431 x 725 x 20
00 74.013.000	74.015.000	74.017.000	74.018.000	74.020.000	74.021.000	74.022.000
567 x 3 406 x 720 x 3	559 x 720 x 3	712 x 720 x 3	865 x 720 x 3	1018 x 720 x 3	1188 x 720 x 3	1426 x 720 x 3
	17.269.000	17.271.000	74.142.000	74.144.000	74.145.000	74.146.000 1431 x 725 x 2
						12.600.000
		717 x 725 x 20	870 x 725 x 20	1023 x 725 x 20	1193 x 725 x 20	1431 x 725 x 20
	74.051.000	74.055.000	74.056.000	74.058.000	74.059.000	74.060.000
						1431 x 693
411 x 693	74.032.000 564 x 693	-	-	-	-	-
00 ⁻	-	74.062.000 717 x 659	74.063.000 870 x 659	74.065.000	74.065.000	74.065.000
v 506				11173 V 654	1103 v 650	1/131 v 650
x 506 00 -	-	74.066.000	74.067.000	1023 x 659 74.068.000	1193 x 659 74.069.000	1431 x 659 74.070.000
	74.141.000 774.141.000 411 x 725 x 20 100 12.591.000 411 x 725 x 20 411 x 725 x 20 100 74.047.000 x 540 411 x 693 74.048.000	74.141.000 17.269.000 572 x 22 411 x 725 x 22 564 x 725 x 22 100 12.591.000 12.593.000 572 x 20 411 x 725 x 20 564 x 725 x 20 100 74.047.000 74.051.000 x 540 411 x 693 564 x 693 74.048.000 74.052.000 411 x 693 564 x 693	74.141.000 17.269.000 17.271.000 572 x 22 411 x 725 x 22 564 x 725 x 22 717 x 725 x 22 100 12.591.000 12.593.000 12.595.000 572 x 20 411 x 725 x 20 564 x 725 x 20 717 x 725 x 20 100 74.047.000 74.051.000 74.055.000	74.141.000 17.269.000 17.271.000 74.142.000 872 x 22 411 x 725 x 22 564 x 725 x 22 717 x 725 x 22 870 x 725 x 22 1000 12.591.000 12.593.000 12.595.000 12.596.000 872 x 20 411 x 725 x 20 564 x 725 x 20 717 x 725 x 20 870 x 725 x 20	74.141.000 17.269.000 17.271.000 74.142.000 74.144.000 10.00 12.591.000 12.593.000 12.595.000 12.596.000 12.598.000 12.592 20 411 x 725 x 20 564 x 725 x 20 717 x 725 x 20 870 x 725 x 20 1023 x 725 x 22 1023 x 725 x 20 1023	100 74.141.000 17.269.000 17.271.000 74.142.000 74.144.000 74.145.000 572 x 22 411 x 725 x 22 564 x 725 x 22 717 x 725 x 22 870 x 725 x 22 1023 x 725 x 22 1193 x 725 x 22 100 12.591.000 12.593.000 12.595.000 12.596.000 12.598.000 12.599.000 572 x 20 411 x 725 x 20 564 x 725 x 20 717 x 725 x 20 870 x 725 x 20 1023 x 725 x 20 1193 x 725 x 20 100 74.047.000 74.051.000 74.055.000 74.056.000 74.058.000 74.059.000 x 540 411 x 693 564 x 693 717 x 693 870 x 693 1023 x 693 1193 x 693 74.048.000 74.052.000 - - - - - 411 x 693 564 x 693 - - - - -

Drawer cabinets I with hinged or sliding doors







© 2015 www.lista.com 41

Drawer cabinets I with hinged or sliding doors



36 x 27 E

612 x 459 mm





W >	717 mm	D 7	600 mm
			•••

H 1	Drawers mm	Pull-out shelves	kg	6	Art. no. 🞇
1020	1x75	2	75	Key Lock	79.400.XXX
1020	1x75	2	200	Key Lock	79.402.XXX
1020	2x75	1	75	Key Lock	79.404.XXX
1020	2x75	1	200	Key Lock	79.406.XXX
1020	3x75	1	75	Key Lock	79.408.XXX
1020	3x75	1	200	Key Lock	79.410.XXX
1020	3 x 75	2	75	Key Lock	79.412.XXX
1020	3 x 75	2	200	Key Lock	79.414.XXX
1020	4x75	-	75	Key Lock	79.416.XXX
1020	4x75	-	200	Key Lock	79.418.XXX
1020	5 x 75	-	75	Key Lock	79.420.XXX
1020	5x75	-	200	Key Lock	79.422.XXX

2 x 36 x 27 E







$\mathsf{m}\mathsf{m}$ $\mathsf{m}\mathsf{m}$ shelves 1020 2x75 6 75 Key Lock 79.424.XXX 6 1020 2x75 200 Key Lock 79.425.XXX 1020 4x75 2 Key Lock 79.426.XXX 2 79.427.XXX 1020 4x75 200 Key Lock 1020 6x75 2 75 Key Lock 79.428.XXX 1020 2 79.429.XXX 6x75 200 Key Lock 1020 8x75 75 Key Lock 79.430.XXX 1020 8x75 200 Key Lock 79.431.XXX 1020 4 x 75 75 Key Lock 79.432.XXX 1020 4 4x75 200 Key Lock 79.433.XXX

75

200

Key Lock

Key Lock

D 7 627 mm

6

Art. no.

79.434.XXX

79.435.XXX

kg

Pull-out

= load capacity
= locking system

10 x 75

10 x 75

1020

1020

W → 1430 mm

Drawers

ΗT

Equipment

All drawer cabinets with a height of 1020 mm on these two pages are equipped with: 3 raised sides, 20 mm high, including ribbed mat.





2-way pallet/forklift truck base

Made from sheet steel for screwing to the underside of the housing, black, NCS S 9000-N. **Base cover only** for attaching as a cover on the front or rear.

Base for hinged door cabinet Dimensions (W x D x H mm)	74.061.000 717 x 506 x 100
Cover only, for hinged door cabinet	74.066.000
Base for sliding door cabinet Dimensions (W x D x H mm)	12.505.000 1430 x 560 x 100
Cover only, for sliding door cabinet	74.070.000









36 x 36 E











H 1	Drawer top mm	Drawers mm	Pull-out shelves	kg	6	Art. no. 🞇
1020	-	2 x 75	2	75	Key Lock	78.222.XXX
1020	-	2 x 75	2	200	Key Lock	79.436.XXX
1020	2 adjustal	ole shelves	2	75	Key Lock	78.220.XXX
1020	2 adjustal	ole shelves	2	200	Key Lock	79.454.XXX
1020	-	4x75	1	75	Key Lock	79.446.XXX
1020	-	4x75	1	200	Key Lock	79.448.XXX
1020	1 x 150	2 x 75	2	75	Key Lock	79.456.XXX
1020	1 x 150	2 x 75	2	200	Key Lock	79.458.XXX
1020	1 x 50 / 1 x 100	1 x 75 / 2 x 100	1	75	Key Lock	79.460.XXX
1020	1 x 50 / 1 x 100	1 x 75 / 2 x 100	1	200	Key Lock	79.462.XXX
1020	2 x 75	3 x 75	1	75	Key Lock	79.464.XXX
1020	2 x 75	3 x 75	1	200	Key Lock	79.466.XXX
1450	-	2 x 75 / 1 x 150	2	75	Key Lock	78.256.XXX
1450	-	2 x 75 / 1 x 150	2	200	Key Lock	79.468.XXX
1450	3 adjustal	ole shelves	2	75	Key Lock	78.224.XXX
1450	3 adjustal	ole shelves	2	200	Key Lock	79.470.XXX
1450	-	2 x 75 / 3 x 150	-	75	Key Lock	79.472.XXX
1450	-	2 x 75 / 3 x 150	-	200	Key Lock	79.474.XXX





2-way pallet/forklift truck base

Description see left-hand page

Base for hinged door cabinet Dimensions (W x D x H mm)	74.062.000 717 x 659 x 100
Cover only, for hinged door cabinet	74.066.000

Cover only, for sliding door cabinet	74.070.000
Dimensions (W x D x H mm)	1430 x 713 x 100
Base for sliding door cabinet	12.546.000



W → 1430 mm





H 1	Drawers mm	Pull-out shelves	kg	6	Art. no. 🞇
1020	4x75	2	75	Key Lock	78.259.XXX
1020	4x75	2	200	Key Lock	79.482.XXX
1020	4 adjustable shelves	2	75	Key Lock	78.258.XXX
1020	4 adjustable shelves	2	200	Key Lock	79.485.XXX
1020	4x75	4	75	Key Lock	79.478.XXX
1020	4x75	4	200	Key Lock	79.479.XXX

D 780 mm

Top-mounted cabinets for drawer cabinets









			Depth 27 E			Depth 36 E					
Lista L	Jnits		36 x 27 E	54 x 27 E	78 x 27 E	36 x 36 E	54 x 36 E	78 x 36 E			
Cabinet f	oor area mm										
W>	x D 7		717 x 572 mm	1023 x 572 mm	1431 x 572 mm	717 x 725 mm	1023 x 725 mm	1431 x 725 mm			
H 1 mm	Clear Height mm	Adjustable shelves	Art. no. 🞇	Art. no. 🞇	Art. no. 🞇	Art. no. 🞇	Art. no. 🞇	Art. no. 🞇			
with solid sheet hinged doors											
1000	930	1	62.637.XXX	62.640.XXX	-	62.636.XXX	62.639.XXX	-			
with hinged doors with viewing windows											
1000	930	1	-	62.642.XXX	-	-	62.641.XXX	-			
with solid sheet sliding doors											
1000	930	1	-	62.644.XXX	62.646.XXX	-	62.643.XXX	62.645.XXX			
with sliding doors with viewing windows											
1000	930	1	=	62.648.XXX	62.650.XXX	<u>-</u>	62.647.XXX	62.649.XXX			



Multiplex cover panels

To match combination with drawer cabinet depth 36 E (as bottom cabinet) with top-mounted cabinet depth 27 E. Including pre-drilled holes and fastening material.



Adjustable shelves, plain

Adjustable shelves including 4 shelf supports. Specification: steel sheet, galvanised. Long sides folded by 4 x 90°. 30 mm thick, load capacity 60 kg. Adjustable in increments of 25 mm.

Suitable for	36 x 27 E	54 x 27 E	78 x 27 E	36 x 36 E	54 x 36 E	78 x 36 E
	Art. no.	Art. no.	Art. no.	Art. no.	Art. no.	Art. no.
Cover panel, H 20 mm	62.695.000	62.696.000	62.697.000	-	-	-
Adjustable shelf, H 30 mm Usable dimensions (W x D mm)	62.606.000 695 x 497	62.593.000 1001 x 497	62.607.000 1409 x 497	62.609.000 695 x 650	62.608.000 1001 x 650	62.610.000 1409 x 650



Locking systems

The standard **Key Lock** locking system with replaceable cylinders allows easy adaptation to existing locking systems. Further locking systems, e.g. Code Lock and electronic locking via RFID transponder on request.



Pin hinged doors

Doors are flush with the cabinet housing. Opening angle approx. 115°.



Doors with viewing windows

Provide an open view of the contents and also encourage users to keep the contents tidy.



Turn and push cylinder lock and smooth, quiet operation

Cannot be prised out thanks to a bar bent to right angles. The ball bearing rollers of the sliding doors run very quietly on the guide rails.



LISTA Electronic Control



46 www.lista.com © 2015



The modular system for internal logistics solutions

Level 1 Security




Access control at cabinet level

LCC - LISTA Cabinet Control

Electronically controlled access to the entire cabinet. Available for sizes 36 x 36 E (717 x 725 mm)

54 x 36 E (1023 x 725 mm)





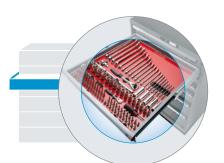


Access control at drawer level

LDC - LISTA Drawer Control

Electronically controlled access to specific drawers. Available for sizes 36 x 36 E (717 x 725 mm)

54 x 36 E (1023 x 725 mm)



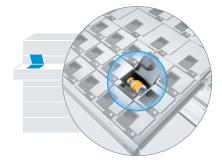
Level 3 Security



Access control at compartment level

LPC – LISTA Parts Control

Electronically controlled access to specific drawer compartments. Available for sizes 36 x 36 E (717 x 725 mm)



Examples of usage

- Protective clothing
- Medical dressings
- Low-cost spare parts
- Simple tools
- Consumables







- Medicines
- Medical supplies
- Spare parts
- Tools
- Measuring instruments







- Cutting tools
- Medical devices
- Hazardous substances
- Measuring instruments
- Valuables





LISTA Service – always the best advice

Analysis of requirements

Your individual requirements are discussed and defined and the conditions on-site are assessed.

Optimisation and planning

All storage optimisation possibilities are assessed and a plan is drawn up which takes all factors such as available space, products and systems into account. All the important aspects such as fire prevention, safety at work and building planning controls are included in the planning.

Installation and training

Our qualified specialists install the system on-site and provide full training to guarantee a smooth start-up.

After-sales service

After installation our experienced staff are available to help you with advice and assistance at any time.



LISTA Workshop trolley

MOBILE AND COMPACT

With its compact dimensions, the mobile LISTA workshop trolley can be used in any workplace. Smooth-running castors ensure that all important equipment is always within reach. It is available in three drawer configurations and can easily accommodate even larger hand tools and electric tools. In addition, you can attach further practical accessories to the side panels so that everything you need is always to hand.





Extremely smooth-running and safe



Full extension

- with ball bearing
- maximum use of horizontal space
- everything in view
- optimum access



Single drawer opening

prevents the trolley from tipping over by blocking all other drawers when one drawer is pulled out



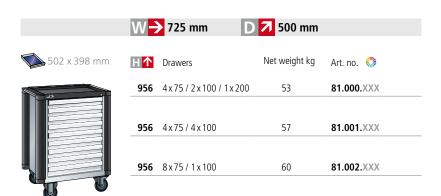
Edge protection

rounded corner pieces made from two-layer, abrasion-resistant plastic act as buffers



Castors

- two fixed castors
- two swivel castors with brakes
- in solid rubber
- with generous 125 mm diameter







Partition material sets for drawers



6-section tray 1/6

Height mm Colour Art. no. 37 81.044.000 grey

6-piece



Tray 1/6

Height mm Colour Art. no. 37 81.045.000 grey

6-piece



Tray 1/3

Height mm Colour Art. no. 81.046.000 37

3-piece




Tray set

Height mm Colour Art. no. 81.048.000 37 grey

5-piece: 1 x tray 1/3, 2 x tray 1/6, 1 x 6-part tray 1/6, 1 x 12-part tray 1/6

Accessories



Add-on tray

Usable Usable Art. no. width mm depth mm 81.050.000 300 365

Steel sheet, black, powder coated.



Spray can holder

372

70

Height Width Depth Art. no. mm mm

74 Steel sheet, black, powder coated.


81.052.000



Waste container

Content litres Art. no. 12 81.055.000

Steel sheet, black, powder coated. Inner container, plastic, removable.



Perforated panel

Height Width Depth Art. no. mm mm 735 372 15 **81.053.000**

Steel sheet, black, powder coated.